

GEBERIT AQUACLEAN. THE SHOWER TOILET. I FEEL AQUA I FEEL CLEAN



THE FRESH FEELING

Water is indispensable for daily personal hygiene. It cleans, freshens and lends a unique feeling of well-being. It's why more and more people are enthusiastically embracing the natural and beneficial experience of cleaning with water.

Geberit AquaClean shower toilets offer you this well-being at the touch of a button. Allow yourself to be won over by the completely new feeling of freshness and enjoy the extra helping of self-confidence throughout the whole day.



INDEX

 \mathbf{O}

FOR YOUR WELL-BEING Why a shower toilet from Geberit?



HYGIENE MADE EASY Cleanliness without compromise.







4

MEET THE DESIGNER Interview with Christoph Behling.





16

GEBERIT AQUACLEAN MERA Perfection in function and design.



Freshness and convenience for every home.







QUICK AND EASY STEPS TO YOUR VERY OWN SPA Solutions for every bathroom.



GEBERIT AQUACLEAN SELA Beautifully clever.







A SUSTAINABLE QUALITY PRODUCT End user warranty and many additional benefits.



WHY A GEBERIT AQUACLEAN? FOR YOUR WELL-BEING

Would you wash your hands with paper or use a dry form of cleaning instead of taking a shower? Hardly. Cleanliness is not possible without water. Thus, just as a daily shower has become the norm, Geberit is ushering in a sustainable change in bathroom hygiene: with the AquaClean shower toilet. At the touch of a button, you can feel as fresh after using the toilet as if you'd just taken a shower.

Individuals who value their well-being and all-round appearance are therefore enthusiastic about the gentle and natural cleaning of the AquaClean shower toilet. Thanks to the perfect interaction of design and technology they do not require any more space than conventional toilets.



A CLEAN AFFAIR

At first glance, modern shower toilets are virtually indistinguishable from the traditional alternatives. The spray arm is found in a well-protected park position. The spray nozzle is flushed automatically before and after use with fresh water, which means that it always stays clean.

STARTING THE SHOWER WASH

The shower wash is started at the touch of a button. The spray arm moves forward from its park position at an oblique angle. A few seconds later, a pleasant pulsating shower spray at body temperature is felt on the skin.

www.geberit-aquaclean.co.uk/wash



REGULATING THE SHOWER SPRAY

The intensity of the pulsating shower spray is regulated according to personal preference. And the shower procedure can of course be switched off at any time.

CLEANLINESS AT THE TOUCH OF A BUTTON



GENTLE PERSONAL HYGIENE

Nothing is more suitable for cleaning the sensitive intimate area than a gentle lady shower with pure water.

O UNPLEASANT ODOURS

An odour extraction unit eliminates unpleasant smells before they spread which starts automatically upon sitting.

GENTLE DRYIN

The integrated air dryer provides a gently warming and drying flow of air.

COMPLETELY USER-ORIENTED

Thanks to the proximity sensor, functions such as water heating, toilet seat heating or orientation light start automatically.

PERSONAL WELL-BEING PROGRAMME

The intuitive remote provides hand-held control in the palm of your hand. The press of a button is all it takes to call up personal settings.

PERFECT CLEANLINESS

The slight movement of the shower spray ensures a feeling of exceptional cleanliness. The position of the spray arm and the intensity of the pulsating shower spray can be personalised.

www.geberit-aquaclean.co.uk/comfort

PRIMARILY TOUCHLESS

()

Thanks to the proximity sensor, the toilet lid opens and closes automatically.



SUPERIOR COMFORT

The ergonomically optimised toilet seat made of high-quality thermoset is fitted with integrated heating.



PERFECT CLEANLINESS

For the last 35 years, Geberit has been continuously perfecting the spray function.

SOFT NIGHT-TIME ILLUMINATION Activated by the proximity sensor, a discreet LED light in seven light colours and five brightness levels assists orientation at night.

HYGIENE MADE EASY

When it comes to hygiene and cleanliness, Geberit accepts no compromise in the development of the AquaClean. The almost entirely self-cleaning AquaClean shower toilets are noteworthy for their high-quality product materials. Thanks to integrated technology, inaccessible areas are significantly reduced and hidden places where grime could collect are avoided. A special surface coating prevents the build-up of bacteria and germs. Furthermore, to prevent scaling, Geberit has developed an automatic descaling programme to ensure the long-term performance capability of the shower toilet which engages with and flushes all water-bearing components, completely independently of the prevailing water hardness level.

www.geberit-aquaclean.co.uk/hygiene

RIMLESS CERAMIC PAN WITH TURBOFLUSH

The TurboFlush technology ensures a flushing-out performance that cannot be found anywhere else in the world. This technology is considerably more effective, as well as significantly quieter and more economical than conventional flushes.

SIMPLE REMOVAL OF SEAT AND LID

The QuickRelease function makes it possible to remove the toilet seat and lid in a single motion.

DESCALING

A specially developed descaling programme cleans all water-bearing components. A timely notification of when descaling is required is displayed on the remote control or on the control panel.

CONSISTENTLY CLEAN

The cleaning of the spray arm and the spray nozzles is carried out automatically. The inside and outside is flushed with fresh water before and after each use.

RIMFREE® CERAMIC PAN

The Rimfree® design is synonymous with superior hygiene. Thanks to the optimised water guide, the entire inner surface of the sanitary ceramic is flushed leaving no hidden places where residues could accumulate.



MEET **THE DESIGNER**

Geberit AquaClean shower toilets stand out with their eye-catching design, while at the same time leading with their many intelligent comfort functions. They offer little indication of this at first glance, giving practically no hint of the innovative, revolutionary technology hidden behind their beautifully designed sanitary ceramic.

> "AquaClean shower toilets offer extensive user benefits, durability, superior quality, innovation and high technology."

This harmonious interaction between technology and design is the result of close cooperation between Geberit and the industrial designer Christoph Behling. The miniaturisation of the technology helped create the lean, simple design elegance of the AquaClean Mera and Tuma. All electrical and water supply connections have been cleverly concealed within the products themselves.

"AquaClean Mera is a technical masterpiece, and for me it's the best toilet in the world. We designed it using the smallest possible dimensions and detached it from the wall with a chromium cover. I wanted AquaClean Mera to appear to be "floating" in the room and to be lightweight in appearance."



"The challenge to me as a designer is making sure that the AquaClean shower toilets do not look like technical devices, but rather fit harmoniously into the bathroom thanks to their design."

ABOUT THE DESIGNER

Christoph Behling studied Industrial Design at the Academy of Art and Design in Stuttgart in the mid-1990s. He founded the Christoph Behling Design Studio in 2004. Behling works with numerous international companies, including the luxury watchmaker TAG Heuer, where he is the chief designer.

Follow this link to watch the interview with Christoph Behling: www.geberit-aquaclean.co.uk/interview





"I do it in style."





TURBOFLUSH TECHNOLOGY The innovative TurboFlush technology delivers a flushing-out process which is particularly thorough and quiet.



WHIRLSPRAY SHOWER TECHNOLOGY The patented WhirlSpray shower technology delivers cleaning that is particularly targeted and thorough. This is thanks to a pulsating shower spray refined through dynamic aeration.

GEBERIT AQUACLEAN MERA EXCEPTIONALLY BRILLIANT

The Geberit AquaClean Mera embodies timeless elegance. It can be incorporated assuredly and yet harmoniously into any bathroom space. High-quality product materials, soft lines and flowing transitions define the Mera. All electrical and water supply connections are seamlessly integrated into the product, whilst the solid wall-hung fastenings are hidden behind the design cover.



reddot award 201 winner

DESIGN PLUS

1 ODOUR EXTRACTION UNIT

Unpleasant odours are extracted into the ceramic pan and eliminated through a ceramic honeycomb filter.





3 SEAT HEATING The ergonomically optimised toilet seat is equipped with an integrated heating element that warms automatically upon approach. Thanks to the proximity sensor, the toilet seat warms up when approached.

REMOTE CONTROL / WALL-MOUNTED CONTROL PANEL In addition to the remote control, Geberit also provides a cable-free and therefore freely placeable wall-mounted control panel for controlling the shower toilet. Both of the controls display the functions in a clear overview and all of the inputs are easy to enter. The elegant remote control is easy to handle and intuitive to operate. The wall-mounted control panel is available in white and black.

GEBERIT AQUACLEAN APP

With the Geberit AquaClean app, the Mera can now be conveniently operated via smartphone. The smartphone acts as a remote control that allows you to save preferred settings such as those for shower spray intensity, position and temperature to use at home or as you travel to other AquaClean equipped facilities.



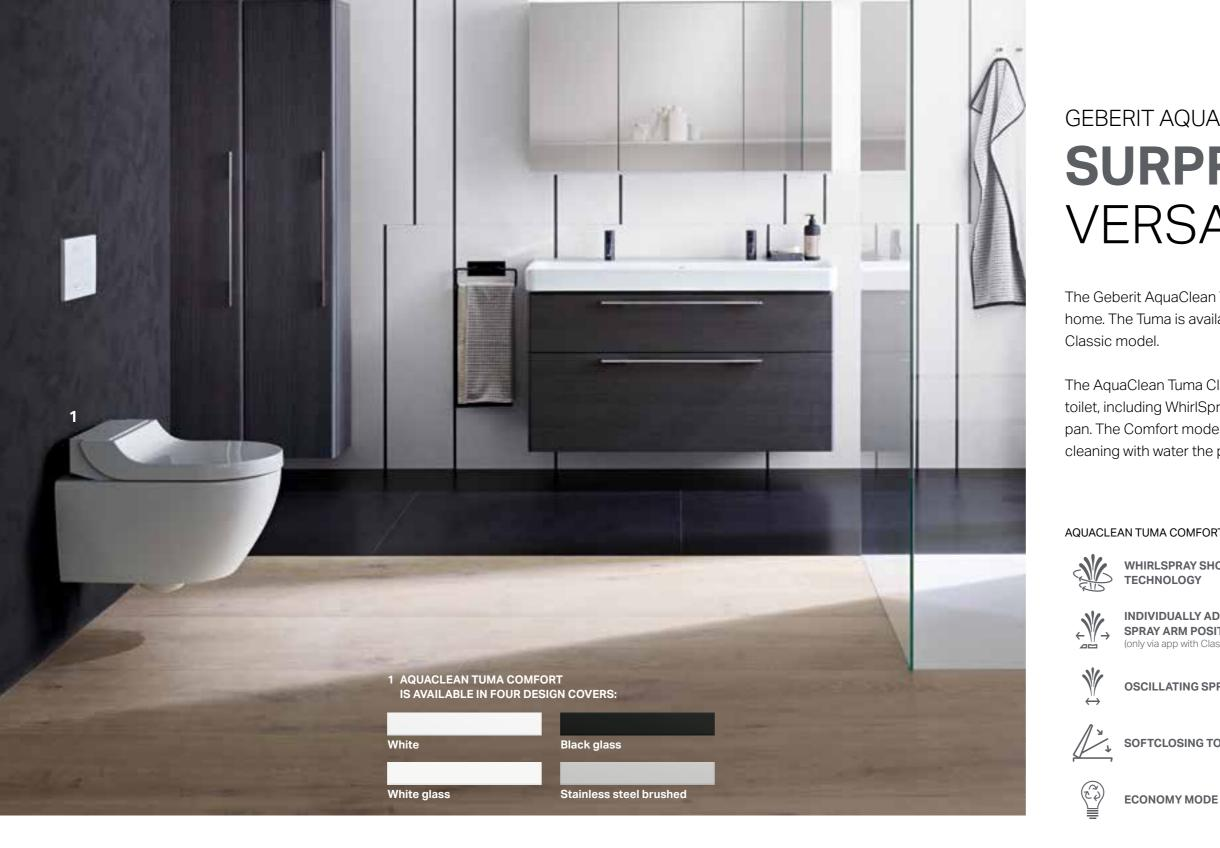
2 DRYER

The dryer arm automatically aligns itself for optimum drying at the last position of the spray arm.



4 ORIENTATION LIGHT

A soft orientation light helps you find your way at night. Activated by the proximity sensor, it lights up in one of seven selectable colour tones and five brightness levels.



20



GEBERIT AQUACLEAN TUMA WC ENHANCEMENT SOLUTION The Tuma Classic models are available as WC enhancement solutions which are equipped with the same functions as the WC complete solution.

Particularly in rented apartments, the WC enhancement solution offers installation on various pre-existing ceramic pans. This makes it an ideal and versatile solution for all tenants who would like to upgrade their bathrooms while enjoying a feeling of freshness.



GEBERIT AQUACLEAN TUMA SURPRISINGLY VERSATILE

The Geberit AquaClean Tuma offers freshness and comfort for every home. The Tuma is available in the Comfort model and now also in the

The AquaClean Tuma Classic offers the basic functions of a shower toilet, including WhirlSpray shower technology and Rimfree® ceramic pan. The Comfort model offers additional comfort functions which make cleaning with water the perfect way to get that feeling of well-being.

AQUACLEAN TUMA COMFORT AND CLASSIC EQUIPMENT:



ADDITIONAL COMFORT FUNCTIONS WITH AQUACLEAN TUMA COMFORT:

SEPARATE LADY SHOWER WARM AIR DRYER •) **ODOUR EXTRACTION UNIT** USER RECOGNITION

WHIRLSPRAY SHOWER TECHNOLOGY

The AquaClean Tuma ensures that cleaning is particularly convenient while at the same time saving water, thanks to the patented WhirlSpray shower technology featuring a pulsing shower spray which is refined through dynamic aeration.

RIMFREE® CERAMIC PAN

With the Rimfree[®] ceramic pan, the AquaClean Tuma offers modern standards for hygiene and easy care. The flush technology with flush guide ensures complete, dynamic flushing out, even with a partial flush.







GEBERIT AQUACLEAN APP

With the Geberit AquaClean app, the AquaClean Tuma shower toilet is conveniently operated via smartphone app. This acts as a remote control that allows you to save personal settings such as shower spray and temperature to use at home or as you travel to other AquaClean equipped facilities. For the Classic model, the app allows you to use and enjoy these additional shower functions.



REMOTE CONTROL / WALL-MOUNTED CONTROL PANEL In addition to the remote control, Geberit also provides a cable-free wall-mounted control panel for controlling the Comfort model. Both controls display the functions in a clear and intuitive style.

iŀ DESIGN AWARD 2017

CERAMIC CALCULATOR FOR WC ENHANCEMENT SOLUTIONS

Geberit AquaClean WC enhancement solutions fit on the majority of standard, round ceramic pans. Use the new ceramic calculator to quickly and easily find out which AquaClean WC enhancement solution fits on the desired ceramic pan.



www.geberit-aquaclean.co.uk/checkapan



• Query suitable ceramic pans

• Enter the dimensions of the ceramic pan and check them immediately

• Download and print the fitting template or have it sent to you

GEBERIT AQUACLEAN SELA **BEAUTIFULLY** CLEVER

WHIRLSPRAY SHOWER TECHNOLOGY

PRESSURE SETTINGS

FIVE ADJUSTABLE SHOWER



REMOTE CONTROL



INDIVIDUALLY ADJUSTABLE SPRAY ARM POSITION



OSCILLATING SPRAY



SOFTCLOSING TOILET LID



QUICKRELEASE FUNCTION FOR TOILET LID AND SEAT

•))

 \tilde{z}

USER RECOGNITION

ECONOMY MODE

With AquaClean Sela, Geberit offers a shower toilet with exceptionally simple functions which are intuitive to operate in conjunction with the design of an entirely ordinary, simple toilet. The WhirlSpray shower technology, adjustable to one of five levels, is particularly targeted and through. The intensity can be regulated across five levels. The intelligent technology for the spray functionality and all connections for electrical and water supply are discreetly integrated into the body of the ceramic.



In order to accommodate every bathroom situation, the Geberit AquaClean Sela is available as either a wall-hung or floor-standing model.

TOP CUSTOMER SATISFACTION **GEBERIT AQUACLEAN** MAKES YOU HAPPY

We have made over a million customers happy with our shower toilets and we want it to stay that way. Day in, day out, we are researching and developing innovations for your comfort - and it's paying off: 94% of our customers are completely and entirely satisfied with Geberit AquaClean and would recommend it to others without hesitation. Those who have tried using it would never give it up.

To make an appointment for a personal consultation with a Geberit AquaClean partner, visit www.geberit-aquaclean.co.uk to locate your nearest retailer or call Geberit AquaClean directly on 0800 032 9629.

Komal Passi, from West Yorkshire

"The Sela toilet has been a particular hit with our 11-year-old son. Now he loves using the toilet in the en-suite and I can be confident that he's always clean between showers!"

Fulvia Schiff-Gent, from Manchester

"After suffering with **Carpal Tunnel and noticing** the mobility in my hands decreasing, I've realised it is easy to take everyday tasks for granted, However, since we had our Geberit AquaClean installed a couple of months ago it has been a revolution for both my husband and I."

Michael Leigh, from Blackpool

"When you use it, there is nothing else like it you feel clean and fresh, and using water to clean feels so much nicer on your skin than toilet paper."

John Flint, from Stockport

"We'd never really considered having a shower toilet before, but now we've had it for a few months, it's wonderful and we've had no problem at all! Should we ever choose to move house in the future, we will take the AquaClean with us!"



QUICK AND EASY STEPS TO **YOUR VERY OWN SPA**

BATHROOM MODERNISATION WITH GEBERIT MONOLITH

Where an exposed cistern is already present or when time, budget or basic structural considerations do not permit invisible integration of the flushing cistern behind the wall, the Geberit Monolith offers a stylish alternative. A slim flushing cistern and the required sanitary technology are housed under an elegant glass surface. The Monolith is designed in such a way that it can be mounted quickly and with little disruption.



BEFORE

AFTER



Geberit Monolith sand

Geberit Monolith umber

THE SHINING LIGHT

The Geberit Monolith Plus offers stateof-the-art flush technology for toilets, exclusively packaged in a glass and brushed-aluminium shell. The flush is activated by gently touching the sensor buttons. A subtle orientation light discreetly guides the way to the toilet at night, with seven different colours available to suit the ambience and









Geberit Monolith white



ODOUR EXTRACTION

An integrated odour extraction unit absorbs odours directly nothing can spoil the fresh feeling in your bathroom.



SOFT TOUCH A gentle touch is all it takes to flush the Geberit Monolith Plus.



QUALITY YOU CAN FEEL Safety glass and elegant, brushed aluminium accentuate the sophisticated design.



SIMPLY UNCOMPLICATED

SOLUTIONS FOR ALL CONSTRUCTION SITUATIONS

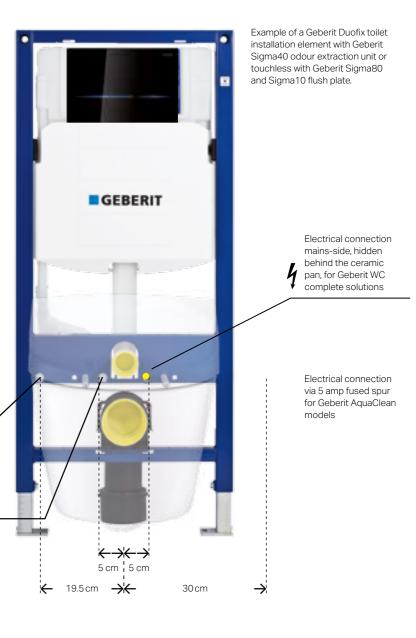
There are very few bathroom designs in which a Geberit AquaClean shower toilet cannot be installed. All that is required is an electrical and a water supply connection.

GEBERIT TOILET INSTALLATION ELEMENTS

In new constructions or when undertaking extensive renovations, the Geberit toilet installation elements with concealed cistern provide a reliable solution. The connections for water and electricity are already pre-planned and make mounting very easy.

> Water supply connection position for Geberit AquaClean enhancement solution models

Water supply connection position, hidden, for Geberit AquaClean complete solutions





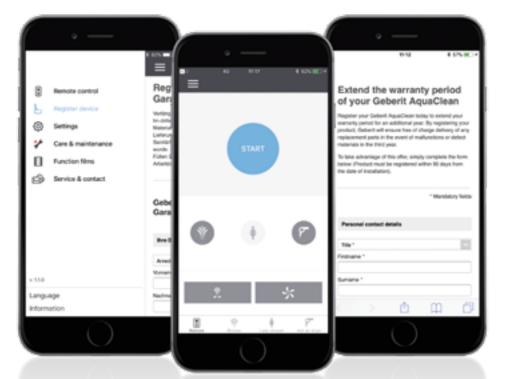
A SUSTAINABLE **QUALITY PRODUCT**

Starting at the time of installation, Geberit offers as standard a two-year end user warranty and assumes responsibility during this period for free replacement of defective parts. If the product was installed and registered by an installation company, Geberit will extend the warranty period by one year and will replace the defective parts in the event of product material or manufacturing faults.

The Geberit AquaClean complete solutions are highly ecologically friendly from the collection of the raw materials, through to manufacture and then in use comparable to conventional toilets with the consumption of toilet paper.

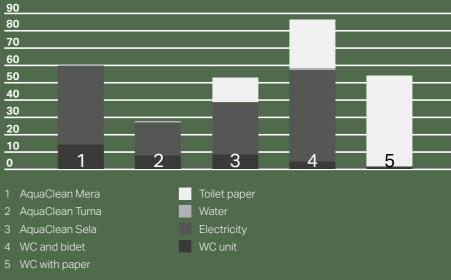
ADDITIONAL FACTORS THAT ADD TO THE ENVIRONMENTAL SAVINGS

From an environmental perspective the additional water used has less impact than the consumption of paper. Moreover the environmental footprint of paper manufacture in comparison to the electrical consumption for heating the water is another factor.



Even simpler, extend the warranty period by one year with the new Geberit AquaClean app. In addition to the simple operation of the AquaClean shower toilets, it is also easy to register the device via smartphone.

GEBERIT AQUACLEAN SHOWER TOILETS IN COMPARISON WITH CONVENTIONAL TOILETS WITH TOILET PAPER AND BIDET



The graphic shows the environmental impact in accordance with the IMPACT World+ method.

MODEL OVERVIEW

Can be combined with Geberit Monolith





1

Floor-standing



Enhancement solution



Complete solution

	AQUACLE	AN MERA	AQUACLEAN SELA
	COMFORT	CLASSIC	
WhirlSpray shower technology	*	×	×
Rimless ceramic pan with TurboFlush	tOD1	£00a	
Rimfree® ceramic pan			
Remote control			
Remote control app	Арр	Арр	
Programmable user profiles	4 profiles	4 profiles	
Orientation light	Ŷ		
Number of adjustable shower pressure settings	5 levels	5 levels	5 levels
Individually adjustable spray arm position	¢∰->	$\underset{a=}{\longleftrightarrow}$	¢∭ ass
Adjustable water spray temperature	[]+	+	ON - OFF
Oscillating spray	\¥ ⇒	\¥ ≅	¥
Lady shower	Å	Â	
Seat heating	555		
Warm air dryer	T	T	
Odour extraction unit	-SE	- Sec	
Automatic opening of the toilet lid	A sol		
SoftClosing	A.	A.	A ***
QuickRelease function	<u></u> ∫↑	<u>l</u> t	<u>]</u> ↑
User recognition	•)))	•)))	•)))**
Descaling function	L	L_+	
Economy mode			E)
Article number	Gloss chrome: 146.210.21.1 White: 146.210.11.1	Gloss chrome: 146.200.21.1 White: 146.200.11.1	Floor-standing: 146.170.11.1 Wall-hung: 146.140.11.1
Width x height x depth (in cm)	39.5 x 35.0 x 59.0	39.5 x 35.0 x 59.0	Floor-standing: 38.5 x 51.0 x 58.5 Wall-hung: 38.5 x 38.0 x 57.8
			•

1

AQUACLE		N J
COMFORT	CLASSIC*	40
×.	*	
*7	*7	
Арр	Арр	
4 profiles	1 profile (via app only)	
5 levels	5 levels	
¢∰⇒	¢∰→ (via app only)	
- []+	+	
(via app only)	(via app only)	
¥ ₽		
555		
P E		
ĠĘĘ		
A to	<u>↓</u> **	
<u>l</u> ↑ (lid only)	<u>l</u> ↑ (lid only)	
•)))		
<u></u>	<u>↓</u>	
(E) T		
WC enhancement solution: 146.278.xx.1 WC complete solution: 146.290. xx.1	WC enhancement solution: 146.078.11.1 WC complete solution: 146.090.11.1	WC en WC enh ceran
WC enhancement solution: 36.0 x 10.6 x 52.3 WC complete solution: 36.0 x 39.0 x 55.3	WC enhancement solution: 36.0 x 10.6 x 52.3 WC complete solution: 36.0 x 39.0 x 55.3	WC ei WC enh
1	1	

 \checkmark



MODEL COLOURS:

AQUACLEAN MERA COMFORT AND CLASSIC



AQUACLEAN TUMA COMFORT

White

White glass

Black glass

Stainless steel brushed

GEBERIT MONOLITH



THE FOLLOWING **APPLIES FOR ALL** MODELS:

Nominal voltage/frequency: 230 V / 50–60 Hz., pre-set water economy mode < 0.5 W

The detailed list of all functions can be found on the Internet at www.geberit-aquaclean.co.uk/ productoverview

Geberit Sales Ltd Geberit House Edgehill Drive Warwick CV34 6NH

T: 0800 032 9629 aquaclean.uk@geberit.com

www.geberit-aquaclean.co.uk



UK/12.16 @ by Geberit Sales Lto